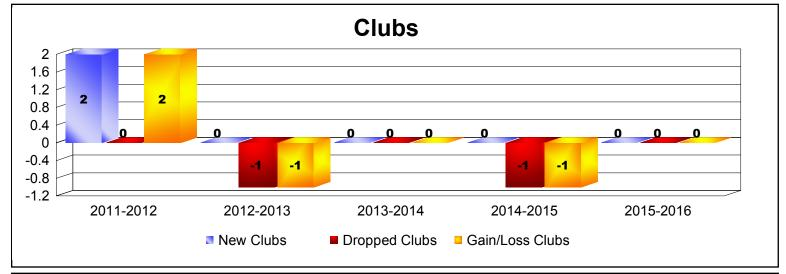
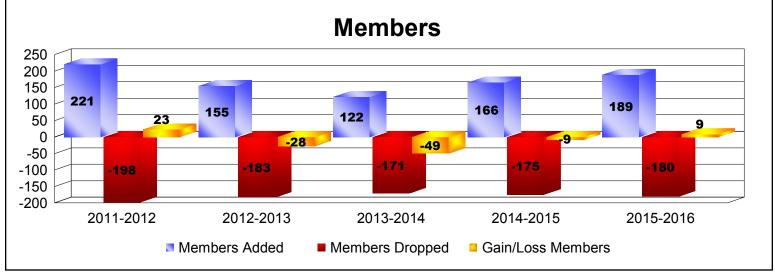
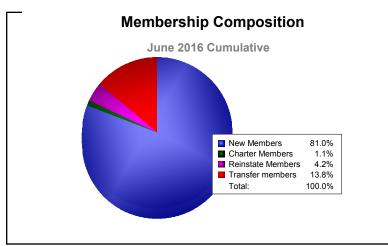
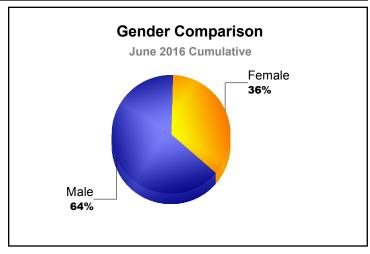
District A 3 As of June 2016 Cumulative

Year	New Clubs	Dropped Clubs	Gain/ Loss Clubs	New Members	Charter Members	Reinstate Members	Transfer Members	Total Member Added	Total Members Dropped	Gain/ Loss Members
2011-2012	2	0	2	153	43	6	19	221	-198	23
2012-2013	0	-1	-1	139	3	5	8	155	-183	-28
2013-2014	0	0	0	96	0	5	21	122	-171	-49
2014-2015	0	-1	-1	133	0	12	21	166	-175	-9
2015-2016	0	0	0	153	2	8	26	189	-180	9
Average	0	0	0	135	10	7	19	171	-181	-11









MBR0065 Page 1 of 1 9/15/2016 10:41:53AM